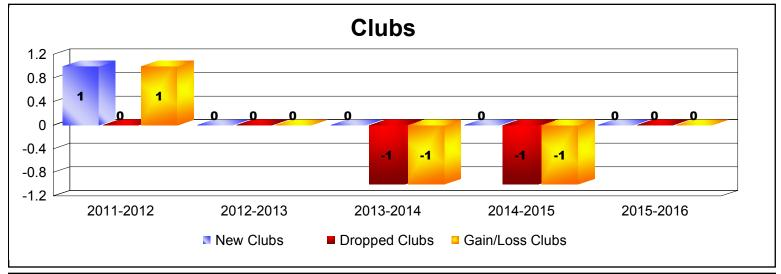
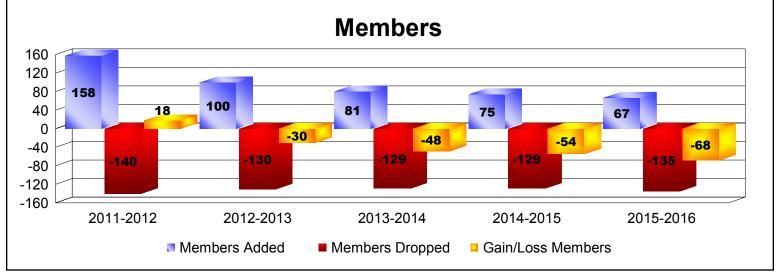
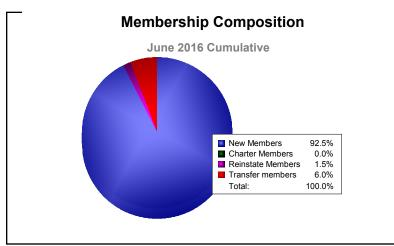
District 24 B

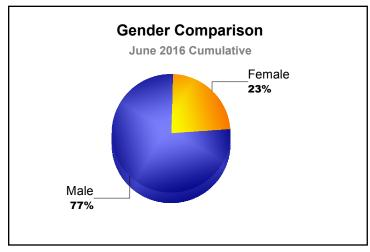
As of June 2016 Cumulative

Year	New Clubs	Dropped Clubs	Gain/ Loss Clubs	New Members	Charter Members	Reinstate Members	Transfer Members	Total Member Added	Total Members Dropped	Gain/ Loss Members
2011-2012	1	0	1	119	25	3	11	158	-140	18
2012-2013	0	0	0	87	0	5	8	100	-130	-30
2013-2014	0	-1	-1	72	0	2	7	81	-129	-48
2014-2015	0	-1	-1	67	0	6	2	75	-129	-54
2015-2016	0	0	0	62	0	1	4	67	-135	-68
Average	0	0	0	81	5	3	6	96	-133	-36









MBR0065 Page 1 of 1 9/15/2016 10:41:36AM